

### Sink Leonardo 33" x 20" – U/M - AISI 316

Kitchen Sinks

Code: 1014 310

AISI 316 Stainless steel Satin finish Undermount x cross bending for easy water draining



### DETAILS

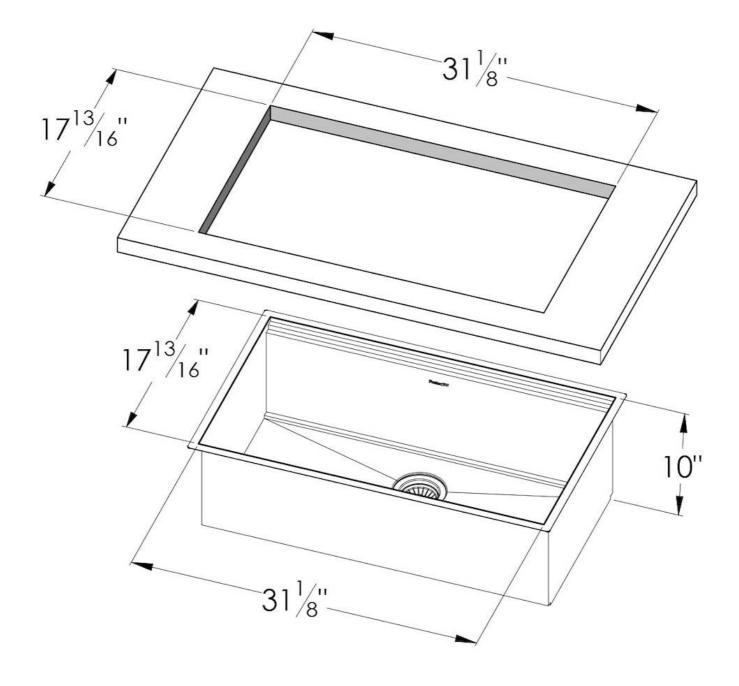
| Edge/Installation Type | Undermount                                       |
|------------------------|--|
| Series                 | Leonardo   |
| Texture                | Satin  |
| Material               | Stainless steel AISI 316                         |
| Thickness              | 16 Gauge (1.5 mm)                                |
| Overall dimensions     | 32 <sup>5/8</sup> " x 19 <sup>5/6</sup> "        |
| Bowls dimensions       | 1 bowl 31 <sup>1/8</sup> " x 15 <sup>3/4</sup> " |
| Bowls depth            | 10"  |

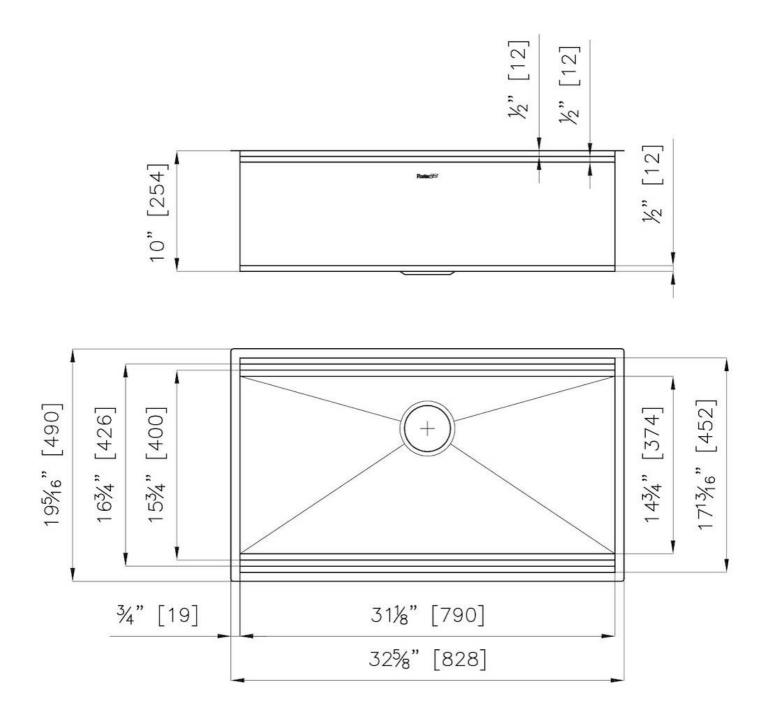
| Cut out            | 31 <sup>1/8</sup> " x 17 <sup>13/16</sup> "     |
|--------------------|---|
| Waste fitting type | 3 <sup>1/2°</sup> - with stainless steel basket |
| Bowls bottom       | X cross bending for easy water draining         |
| Underside          | Protected with heavy duty undercoating          |
| Fixing system      | Undermount fixing kit (brass insert and clips)  |

### FEATURES

| Diamond-shape bottom                   | The draining of water is an important feature in a sink, and it's always taken good care of in<br>Foster products. In the bent-welded sinks, which would have a flat bottom, the proper draining<br>is guaranteed by the elegant beveling, which helps the water flow.  |
|--|---|
| High thickness                         | 1.5 mm thick steel. A significant thickness, which guarantees the maximum sturdiness and durability.  |
| Basket 3,5" waste fitting              | The drain is equipped with a large 3.5" drain, with the practical basket cap that prevents the discharge of solid parts.  |
| Triple recess - sliding<br>accessories | The Foster Milano sink has an ingenious design that makes it simple to use a large set of optional accessories. On the topmost supporting step, the innovative Black grids slide, creating a large and practical surface to rinse food and crockery. The second step is meant to support and allow the sliding of a complete combination of accessories, which make some operations practical and safe: rinse, drain, slice, grate everything can be done inside the sink. The third supporting step is on the bottom of the bowl. On this step one can rest the Black grids, making it possible to rinse foodstuffs without their coming in contact with the bottom of the sink, which may be dirty. |

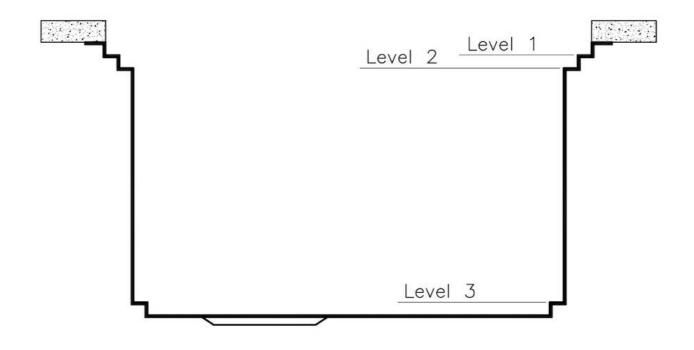
### **TECHNICAL DATA**





### Leonardo Optional accessories

The "rails" system makes it possible to use a combination of numerous accessories. Grids, chopping boards, utensils' ranging system, bowls and containers of different dimensions can be alternated in the workspace with a simple gesture, and can easily be stacked, in order to be on hand at all times.

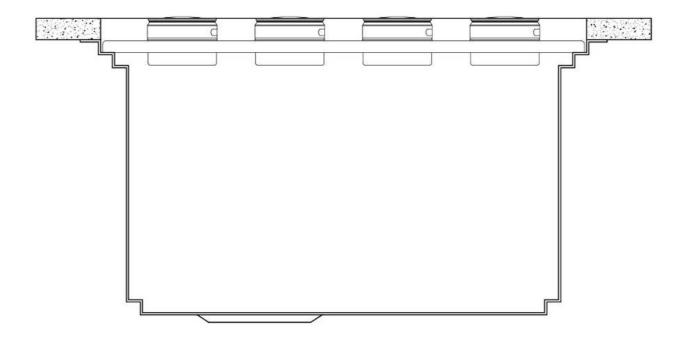




### Leonardo Level 1

Compatible accessories:

| 8100 | 600 |
|------|-----|
| 8100 | 601 |
| 8100 | 620 |
| 8100 | 621 |
| 8100 | 622 |
| 8642 | 000 |






### Leonardo Level 2

Compatible accessories:

| 8153 | 100 |
|------|-----|
| 8631 | 300 |
| 8644 | 101 |

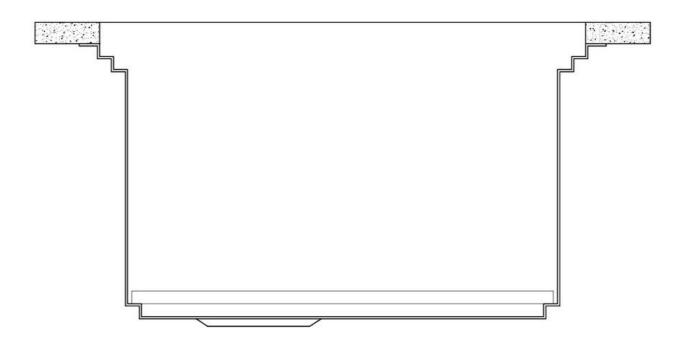




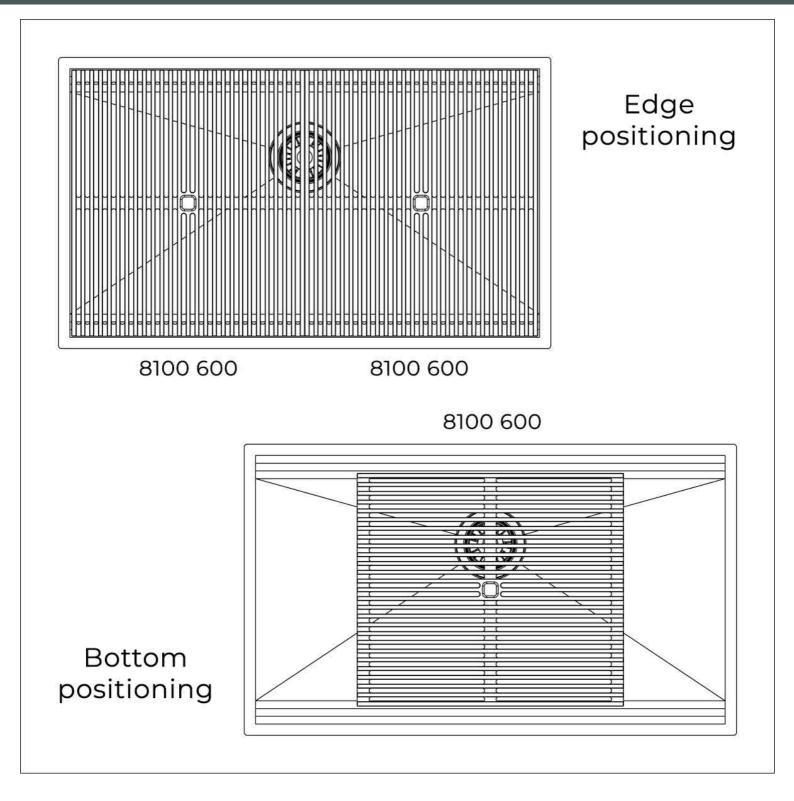
### Leonardo Level 3

Compatible accessories:

8100 600







**OPTIONAL ACCESSORIES** 







**3 Bowls set** 8100 622




4 Spices-holder set 8100 620



Grating kit complete with ring support and food collection tray

8159 101 \* only in combination with the accessory 8644 101



Leonardo Black grid 8100 612



Stainless Steel dishes holder 8100 303 \* only in combination with the accessory 8644 101



Stainless steel perforated pan 8151 000 \* only in combination with the accessory 8644 101



Twin Chopping Board 8644 101



Waste disposer throat 8669 043



**Chopping Board** 8631 300



White bowl 8153 100



8100 600



Chopping Board 8642 000

### **RECOMMENDED PAIRINGS**




Faucet Capri 8467 005



Faucet Salina 8487 005



Milano Cooktop 5 burners 7638 900



Milano Induction Cooktop 4 Plate 7371 945